



Consumer understanding study on energy label

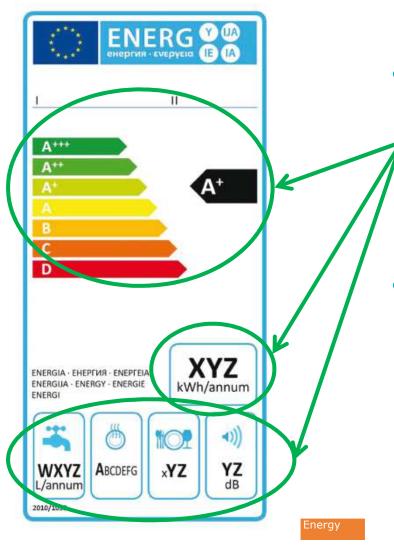
Issues for study and timeline

Directorate General for Energy Energy Efficiency

Enerav



Current labels



 Relative importance people pay to these three (e.g. by eyetracking methods)

 Other aspects of the current energy label already covered in existing studies



Potential new label elements

Letters vs. numbers

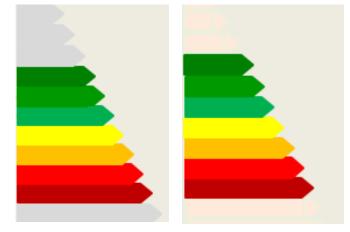


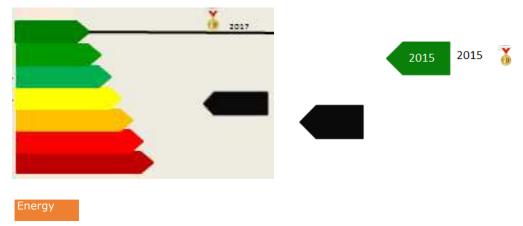
Classes vs. continuous scale



Open- vs. closed-ended scale

Indication of best available technology in a certain year







Testing of three label designs

• Label designs provided by study on

Evaluation of the Energy Labelling Directive and specific aspects of the Ecodesign Directive and related technical assistance

 Labels could differ in ranking/scaling design, but also be the same on this and differ in other aspects, such as including QR codes or not



Timeline compared to review study

Consumer understanding study milestones

Energy labelling review study milestones

Testing current labels / potential new label elements:

results by end November 2013

Meetings and reports	When
1 st stakeholder meeting	27 June 2013
Online consultation (3 months)	End of Aug. 2013 – end of Nov. 2013
2 nd stakeholder meeting	Oct. 2013
3 rd stakeholder meeting (first findings report + 3 label designs by Ecofys)	Feb. 2014
Final technical report	Jun. 2014

Testing 3 label design options from Ecofys: results by May 2014